

# **Communicator™ RS-232/422/485**

With the Anybus Communicator RS-232/422/485 you can connect your non-networked device to any major fieldbus or industrial Ethernet network. The Communicator performs an intelligent conversion between the RS-232/422/485 protocol of the automation device and the chosen industrial network. This compact gateway consumes very little space in a switching cabinet and is

easily mounted on a standard DIN rail.



## **Typical Industries**



### In-short

Anybus Communicator with a configurable serial RS-232/422/485 interface to fieldbus and Industrial Ethernet.

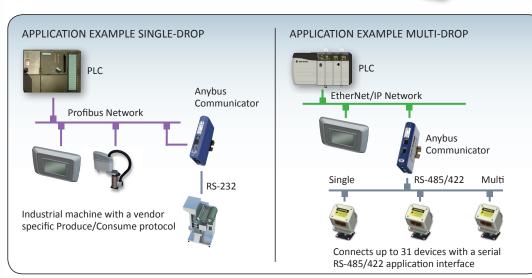
Network:	Part No:
CANopen	AB7003
CC-Link	AB7008
CC-Link IE Field	AB7077
ControlNet	AB7006
DeviceNet	AB7001
EtherCAT	AB7061
EtherNet/IP	AB7007
EtherNet/IP 2-port	AB7072
FIPIO	AB7011
Interbus	AB7012
Modbus Plus	AB7002
Modbus RTU	AB7010
Modbus TCP	AB7028
PROFIBUS	AB7000
PROFINET IO	AB7013

#### **Optional accessories**

USB-RS232 configuration adapter Part No: 019570



HMS provides a full 3 year product guarantee



#### Features and benefits

.

.

- Build your own RS-232/422/485 based protocol in a graphical environment in just a few minutes
- Proven and trusted intelligent gateways providing unrivaled flexibility and functionality
- No hardware or software changes are required for the connected automation device
  - Compatible with PLC's from leading manufacturers such as Siemens, Rockwell, Schneider Electric etc.
  - Complete protocol conversion performed by the Communicator, no PLC function blocks required
  - Handy Save/Load function means a completed configuration can be re-used for many other installations
- Included "Anybus Configuration Manager" with flexible serial frame building capabilities
- Versions with Dual Port switched Ethernet allows for daisy chaining and eliminates the need for external switches
- Global free technical support and consultancy
- See www.anybus.com for application notes and instruction videos on how to configure the gateway

## Anybus Configuration Manager software

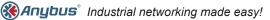
Anybus Configuration Manager supports all network versions of the Communicator.

This Windows<sup>™</sup> based software has an easy-to-use user interface and requires no programming.

For industrial devices with a serial RS-232/422/485 interface, HMS makes it possible to configure almost any Produce/Consume, Request/Response or simple ASCII protocols with its flexible visual serial frame building method.

Anybus Configuration Manager can be used to configure additional protocols such as DF1, ASCII or CAN based protocols.





www.anybus.com

## **TECHNICAL SPECIFICATIONS**

ommunicator RS-232/42	2/485	
Protocol	Configurable RS-232/422/485 based produce/consume, query/response ASCII	
Max stations	31 (with RS485/422)	
Baud rate	1,2-57,6 kbit/s	
Physical standards	RS232/422/485	1
echnical Details		Standard
Weight	150 g, 0,33 lb	
Dimensions (L•W•H)	120•75•27 mm, 4,72•2,95•1,06"	
Protection class	IP20, NEMA rating 1	
Enclosure material	PC ABS, UL 94	
Installation position	Any	
Mounting	DIN rail (35•7,5/15)	EN 50022
ertifications		
UL	File number: E203225	UL 508 Ind. Cont. Eq.
Hazardous Locations	CLASS 1, DIVISION 2, GROUPS A, B, C AND D, T4	ISA 12.12.01
CE	2004/108/EC	EN 61000-6-4 EN 61000-6-2
lectrical Characteristics		
Power	24 VDC +/- 10 %	
Current consumption	Max 300 mA, Typical 100 mA	
ardware Characteristics	3	
Reverse voltage protection	Yes	
Short circuit protection	Yes	
Galvanic isolation on subnetwork	Yes	EN 60950-1
MTTF	>550 000 h	Telcordia Issue 2, Metho 1 Case 3 at 30 °C
nvironmental Character	istics	
Operating temp	0 to 55 °C, 32 to 131 °F	
Storage temp	-40 to 85 °C, -40 to 185 °F	
Relative Humidity	0-95% non condensing	
Installation altitude	up to 2 000 m	
nmunity and emission f	or industrial environment	
Electrostatic discharge	+/- 4 kV	EN 61000-4-2
Electro magnetic RF fields	10 V/m 80 MHz - 1 GHz 3 V/m 1,4 GHz - 2,0 GHz 1 V/m 2,0 GHz - 2,7 GHz	EN 61000-4-3
Fast Transients	+/- 1 kV	EN 61000-4-4
Surge protection	+/- 1 kV	EN 61000-4-5
RF conducted interference	10 V/rms	EN 61000-4-6
Emission (at 10 m)	40 dB 30 MHz - 230 MHz 47 dB 30 MHz - 1 GHz	CISPR 16-2-3

NETWORK SPECIFIC FEATURES



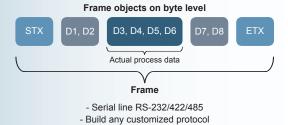
1 = Network connector, 2 = Baud rate, 3 = I/O data, 4 = Other

CANopen	1 = DSUB9M   2 = Up to 1 Mbit/s     3 = 512 byte IN/OUT   4 = Supports profile CIA DS301 V4.02	
CC-Link	1 = 1*5p: 5.08 Phoenix Plug   2 = Up to 10 Mbit/s     3 = 128 IO points, 16 word IN/OUT   4 = Up to 4 occupied stations	
CC-Link IE Field	1 = 2*RJ45 2 = 1 Gbit/s   3 = 512 byte IN/OUT 4 = CC-Link IE Field Network, Intelligent Device Station	
ControlNet	1 = 2*BNC Coax + RJ45 (NAP) 2 = 5 Mbit/s   3 = 450 byte IN/OUT 4 = Communications adapter, profile n. 12	
DeviceNet	1 = 1*5p; 5.08 Phoenix Plug   2 = 125-500 kbit/s     3 = 512 byte IN/OUT   4 = Communications adapter, profile n. 12	
EtherCAT	1 = 2°RJ45   2 = 100 Mbit/s     3 = 512 byte IN/OUT   4 = DS301 V4.02 compliant, 4 FMMU Channels	
EtherNet/IP	1 = RJ45   2 = 10/100 Mbit/s   3 = 512 IN/OUT     4 = EtherNet/IP group 2 and 3 server. Modbus/TCP slave functionality	
EtherNet/IP 2-port	1 = 2*RJ45 2 = 10/100 Mbit/s 3 = 512 IN/OUT   4 = EtherNet/IP group 2 and 3 server. Modbus/TCP slave functionality	
FIPIO	1 = DSUB9M 2 = 1 Mbit/s 3 = 32 words IN/OUT (cyclic)   4 = Data exchange according to FIPIO Extended Device Profile, Class 0	
Interbus	1 = DSUB9F + DSUB9M   2 = 500 kbit/s, 2 Mbit/s     3 = 20 byte IN/OUT (process data), 512 bytes IN/OUT (with PCP)     4 = Interbus PCP V.2.0	
Modbus Plus	1 = DSUB9F   2 = 1,2-57,6 kbit/s     3 = 32 words IN/OUT (global data), 512 words IN/OUT (register data)   4 = -	
Modbus RTU	<b>1</b> = DSUB9F <b>2</b> = 1,2-57,6 kbit/s <b>3</b> = 512 byte IN/OUT <b>4</b> = RS232 and RS485	
Modbus TCP	<b>1</b> = RJ45 <b>2</b> = 10/100 Mbit/s <b>3</b> = 512 byte IN/OUT <b>4</b> = Class 0, 1 and partially class 2 slave functionality	
PROFIBUS	<b>1</b> = DSUB9F <b>2</b> = Up to 12 Mb <b>3</b> = 244 IN/OUT (416 total) <b>4</b> = Profibus DP (IEC 61158)	
PROFINET IO	1 = RJ45 2 = 100 Mbit/s 3 = 512 byte IN/OUT 4 = RT Communication and Cyclic data exchange	



# • Resource CD • Configuration Cable (RS232) Port • Installation sheet • Dsub with screw terminals for sub network

Configuration of serial line RS-232/422/485 on byte and frame level.



**HMS Industrial Networks - Worldwide** 

#### HMS - Sweden (HQ)

Tel: +46 (0)35 17 29 00 (Halmstad HQ) Tel: + 46 (0)35 17 29 24 (Västerås office) E-mail: sales@hms-networks.com

HMS - China Tel : +86 10 8532 1188 E-mail: cn-sales@hms-networks.com

**HMS** - Denmark Tel: +45 35 38 29 00 E-mail: dk-sales@hms-networks.com **HMS - France** Tel: +33 (0)368 368 034 E-mail: fr-sales@hms-networks.com

**HMS - Germany** Tel: +49 721 989777-000 E-mail: ge-sales@hms-networks.com

HMS - India Tel: +91 20 2563 0211 E-mail: in-sales@hms-networks.com HMS - Italy Tel : +39 039 59662 27 E-mail: it-sales@hms-networks.com

HMS - Japan Tel: +81 (0)45 478 5340 E-mail: jp-sales@hms-networks.com

HMS - UK Tel: +44 (0) 1926 405599 E-mail: uk-sales@hms-networks.com **HMS - United States** Tel: +1 312 829 0601 E-mail: us-sales@hms-networks.com

Anybus® is a registered trademark of HMS Industrial Networks AB, Sweden, USA, Germany and other countries. Other marks and words belong to their respective companies. All other product or service names mentioned in this document are trademarks of their respective companies. Part No: MMA103 Version 3 02/2015 - © HMS Industrial Networks - All rights reserved - HMS reserves the right to make modifications without prior notice.

